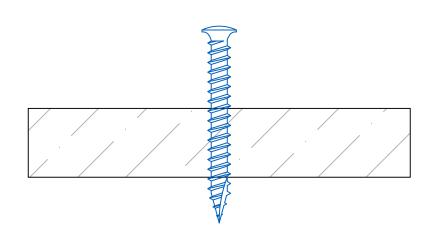
claimer: Drawings produced by DANOSA UK should be considered non-scalable and f strative purposes only. Issued design principals form instructions for the installation NOSA UK materials only and should be considered as part of an overall design rather in in isolation. Product Technical Datasheets' are available for all DANOSA UK product is hould be consulted in conjunction with all issued DANOSA UK installation instruction wings are subject to copyright and should not be reproduced without permission.

## **Drawing Notes:**

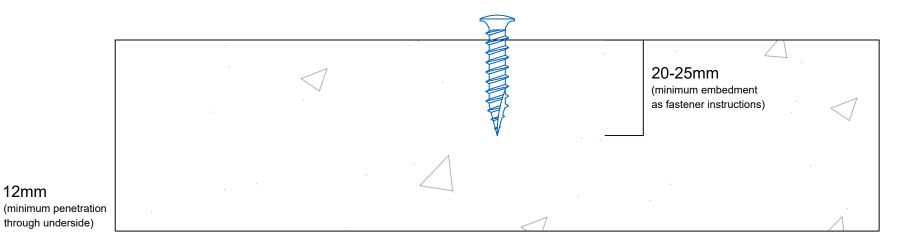
Mechanical attachment should be in accordance with DANOSA UK instructions. Where fasteners or structural decks are not depicted, a pull out test is required to determine fastener specification.

## **Mechanical Attachment to Plywood or OSB/3** (minimum 18mm)

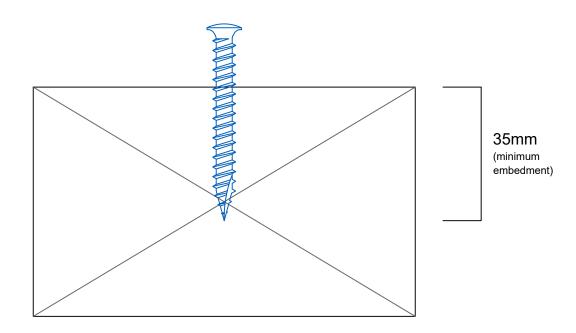


**Mechanical Attachment to Concrete Deck** (minimum hardness 3,5000 psi)

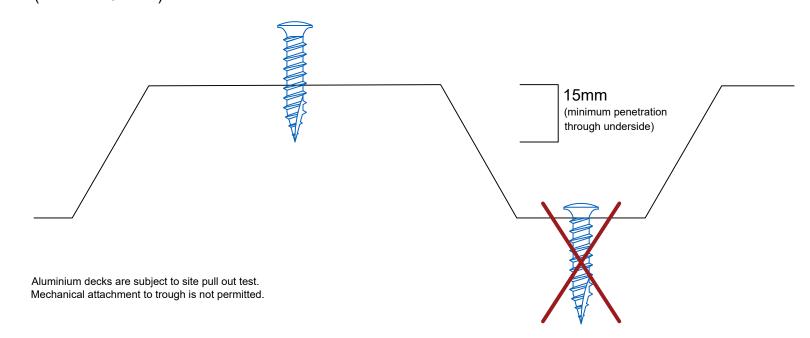
12mm



## **Mechanical Attachment Timber**



## **Mechanical Attachment to Profiled Steel Deck** (minimum 0.7mm)



Drawing Number:	Revision:	
DUK-G-(G)-920	00	
Date Drawn:	Author:	
March 2017	SL	

Drawing Title: Mechanical Fastener Attachment **General Principals** 

